

T-Force Crash and Inspection Data Analytics

Commercial Vehicle Safety Summit Cole Fitzpatrick, UMassSafe

UMassAmherst

November 19th, 2019

UMassAmherst

TForceAnalytics.org



T-FORCE ANALYTICS

INSPECTION DASHBOARDS

Custom region and trooper analysis

CRASH DASHBOARDS



Interactive data visualization and mapping

CRASH RISK EXPLORER



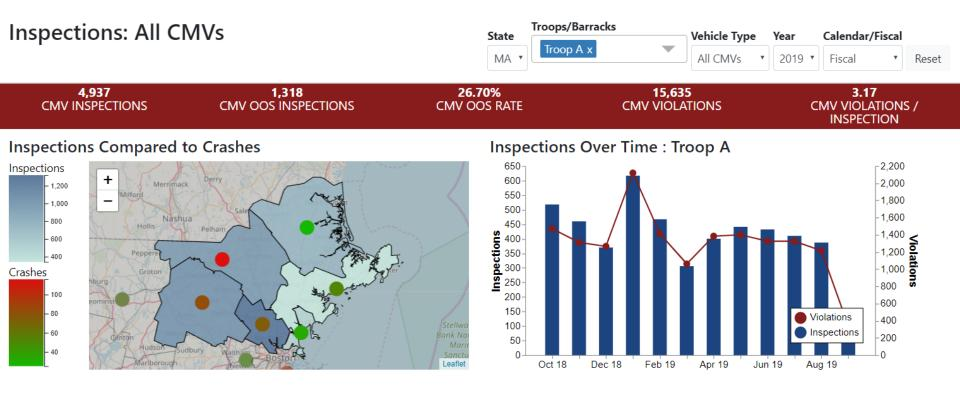
Crash risk assessment based on an array of situational characteristics

UMassSafe • UMassSafe@UMass.edu • www.UMassSafe.org

This material is based upon work supported by Federal Motor Carrier Safety Administration under a grant/cooperative agreement







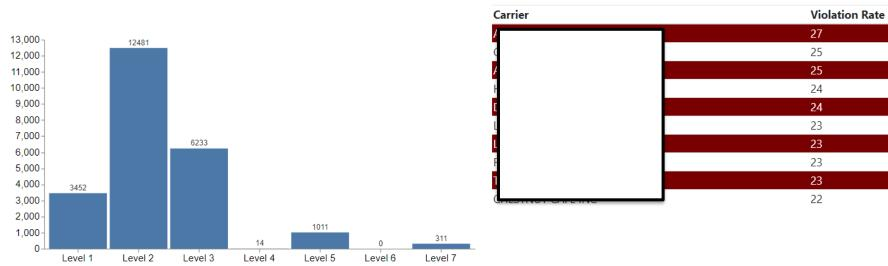


Inspections: All CMVs

State	Troops/Barracks		Vehicle Type		Year	Calendar/Fiscal	
MA •	All	•	All CMVs	•	2019 •	Fiscal •	Reset

Number of Inspections by Level

Top Carriers - Violations per Inspection



Top Violations

Violation	Count
Violation of Local Laws - Explain:	6864
Inoperable Required Lamp	6447
No/discharged/unsecured fire extinguisher	2643
Not marked in accordance with regulations	2496
Failing to use seat belt while operating a CMV	2448
Operating a CMV without proof of a periodic inspection	1928
Operating a property-carrying vehicle without possessing a valid medical certificate.	1890
INTRASTATE CARRIER Operating a commercial motor vehicle in intrastate commerce without an active USDOT number	1824
when required.	
INTRASTATE CARRIER Operating a commercial motor vehicle in intrastate commerce without an active USDOT number.	1824

No medical certificate in driver's possession

1559



Inspections 🖕

1462

1425

1326

1285

1178

1166

1124

1107

1096

1086

1069

1025

1009

989

988

980

934

OOS Inspections \$

427

351

511

134

233

382

461

262

311

277

287

301

212

153

197

364

209

201

Code
 Name

TPR

TPR

TPR

TPR

TPR

TPR

TPR

TP J

TPR

TPR

TPR.

TPR

TPR

TPR

TPR

TPR

TPR

	INSPECTION	
Violations for TPR		
Violation	c	ount
Inoperable Required Lamp	1	589
Violation of Local Laws - Explain:	5	58
Failing to use seat belt while operating a CMV	3	53
No/discharged/unsecured fire extinguisher	3	21
No or defective lighting devices or reflective mate required	rial as 2	29

Vehicle Type

All CMVs

-

5,610

CMV VIOLATIONS

Violations \$

4274

4293

2592

3424

4751

5271

1536

5466

2807

2639

3273

2238

2424

2764

3009

1842


2556

Year

v

2019 •

Inspection Levels for TPR



Logged in as ums [Logout]

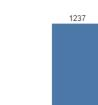
Fiscal

Calendar/Fiscal

3.80

CMV VIOLATIONS /

Reset



1,300 -

1.200-

1,100

1,000-

900-

800

≁



Inspection: Mapping

Filters			Barracks Towns		Inspections
Filters	Reset		+	Keene Machula -	Barracks
Hot Topics			- Albany	Nashua A	Inspections: - 2,000
All HazMat Result of C	rash	17170	- has	TATAT	- 1,500 - 1,000
Traffic Enforcement		Inspections		A MARTIN &	- 500
Year	Month		Ho I want of	tford Provid Land	
2019 x 🔍	All		h the held	Rinde Island Lane	
Day	Hour		Bridgeport	New London	Leaflet
All	All	Data Preview			E-KOLOVADOVIII.
Vehicle Type	Troop/Barrack	[Download Full Dataset]			
All CMVs 🔹	All	DATE	LOCATION	CARRIER	
Inspection Level (CARRIER	
 Resulting OOS (All Resulting Violation 		Thu March 07, 2019	ARLINGTON		e
 Interstate/Intrasta GVWR (All) 		Sun March 10, 2019	HAVERHILL		Œ
Duration (All)		Wed March 13, 2019	TAUNTON		4
Carrier					
All		Wed March 13, 2019	BOSTON		t de la companya de l
Location		Mad March 12 2010	DOCTON		



Inspection: Mapping

Filters		Deast		Barracks Towns		1	Inspections
Filters		Reset		+	Keene Nashua	Barracks	
Hot Topics				- Albany	2 TEN	Inspections:	- 1.5
All HazMat Result of C	rash		2	- hat	TACHE		- 1.0
Traffic Enforcement			Inspections		ALL AND D		- 0.5
Year	Month			He I I and A	reford Provid Ling 1		L _{0.0}
2019 x +3 🕶	February	/ x 🔻		In the second	New Britain necticut en Newport	<	
Day	Hour			Bridgeport	New London	Leaflet	
Sat x +1 💌	All		Data Preview			2246504004211	
Vehicle Type	Troop/Bar	rack	[Download Full Dataset]				
Bus •	All	•	DATE	LOCATION	CARRIER		
Inspection Level (A	All)		DAIL	Location	Criticizi		
 Resulting OOS (1 [Select All] [Desel 			Fri February 17, 2017	BOSTON			÷
Any			Fri February 17, 2017	BOSTON			÷
 Driver Vehicle 					-		
venicie							

- None
- Resulting Violation (All)
- Interstate/Intrastate (All)
- GVWR (All)
- .

INSPECTION DETAILS

Date	Saturday, February 18, 2017
End Time	08:44:00
Vehicle Type	В
Trooper Name	
Trooper Badge #	
Barracks	H-4
Inspection Level	2
Driver OOS Violations	Ν
Vehicle OOS Violations	Y
OOS Violations	Υ
# Violations	2
# Driver Violations	0
# Vehicle Violations	2
Result of Crash	Ν
Traffic Enforcement	Ν
HazMat	
Interstate/Intrastate	Ν
GVWR	17000
Duration (minutes)	20
Location	LOGAN
Carrier	

UMassAmherst


	Inspection • Crash: Overview •	Crash Risk Explorer	About Admin	nistration 🔻						Logged	in as ums (Logo	put]
Crash: Overview						State	Troops/Barracks	Vehicle Typ All CMVs	e Injury S V Select		r Calenda	r/Fiscal Reset
1,598 CMV-INVOLVED CRASHES	25 CMV-INVOLVED FATAL CRASHES			26 -Involved Atalities			31.25 CMV FATAL CF ALL FATAL CF	ASHES /			1.56% FATAL CRASHES L CMV CRASHES	
Local/State Police Breakdown			Cargo Body	Type Crash	Frequency							
	1,598 Crashes		Int Auto Tra Not Ay Bus (Seats for 9-15 Ca	ete Mixer termodal- ansporter- pplicable- Peopl rgo Tank- e/Refuse- Flatbed- People Dump-	Á 6	ė	10 12 14	16 18 % of Crashes	20 22	24 26	28 30 3	32 34
Illness Physical impairment Wrong side or wrong way. Swerving or avoiding due to wind, slippery surface, ve Operating defective equipment Glare Over-correcting/over-steering Visibility obstructed Distracted Fatigued/asleep Exceeded authorized speed limit Operating vehicle in erratic, reckless, careless, neglig Made an improper turm Driving too fast for conditions Disregarded traffic signs, signals, road markings Other improper action Failure to keep in proper lane or running off road Followed too closely Failed to yield right of way Inattention												CMV Passenger
	0 20 40	60	80	100	120 Number of Crashes	1	140	160	180	200	220	240

UMassAmherst

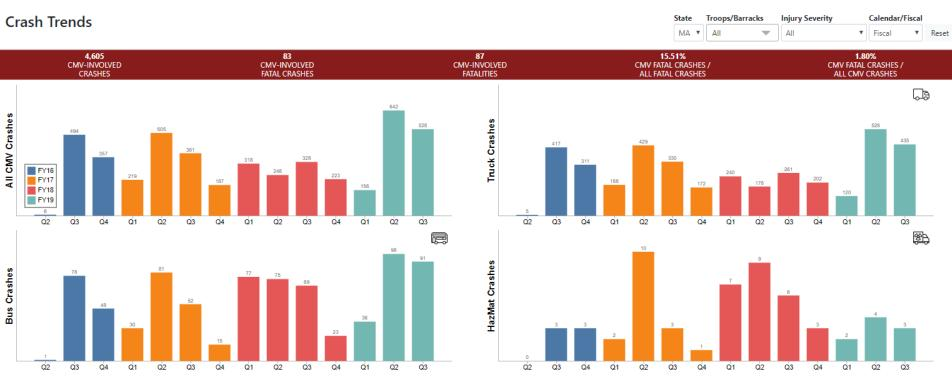
Top Routes

Route	Count
I 90	58
193	27
l 495	22
195	21
SR 24	13
I 91	13
l 290	11
I 195	7
US 3	7
SR 123	б

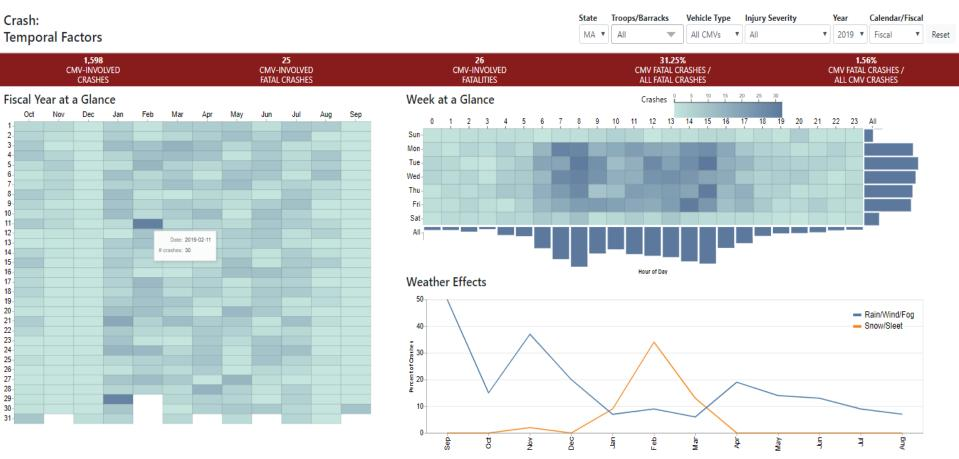
Top Carriers with Contributing Factors













Crash: Mapping

Filters Hot Topics All Non-Motorist Younger Driver Older Driver Roll Alcohol/Drugs Multi-CMV Resulting Inspection Citar Year 2019 x Day All		Reset	Crashes 100 -90 -80 -70 -60 -50 -40 -30 -20 -10	Skill Pourheesse	Aere Na Nachrief Neithigt Wilmank:	In Antipage	
Vehicle Type All CMVs Carrier All Crash Severity (All) Trafficway Description (All) Manner of Collision (All) Weather (All) Driver Contributing Code (All) Driver License Restrictions (All) Interstate/Intrastate (All) GVWR (All) Cargo Body Type (All) Driver Age	Troop/Barrack All Route All All	*	Carshell Rark	Sommerian Somerian District Polighweegse District Somerian District Distric	Verne OO OO Verne OO OO OO Verne OO OO	Brite ated	Leaffet J © OpenStreetMap
16		100	Data Preview				1359 Crashes [Download Full Dataset]
			DATE Wed May 01, 2019	LOCATION	INJURY SEVERITY Other	CARRIERS]

Crash Details

MA1003666968 05/02/2019 Thursday
05/02/2019
Thursday
0640
1
0
4
1
0
0
Two-way, divided, positive median barrier
Clear
Dry
Daylight
No

County	NORFOLK
Barracks	
Town	
Street Location	RTE 24 NB @ EXIT 20A
Reporting Agency	MASS STATE POLICE
Officer Name & Badge Number	
Vehicle Configuration	Single-Unit Truck (3 or More Axles)
Cargo Body Type	Van/Enclosed Box
GVWR	More than 26,000 pounds
Registration State	MA
Carrier Address & Town & State	
Interstate/Intrastate	Interstate
Carrier Name	
USDOT Number	
Driver State	
Driver License Class	В
Driver Cited	No
Driver Contributing Code	MA
Hazmat Placard	No
Hazmat 1 Digit	
Hazmat 4 Digit	
Hazmat Name	

UMassAmherst

Questions?



Cole Fitzpatrick – cfitzpat@umass.edu Robin Riessman – riessman@ecs.umass.edu Jenn Gazzillo – gazzillo@ecs.umass.edu Ben Roney-Yeager – benyeager@umass.edu

Acknowledgements

Federal Motor Carrier Safety Administration (FMCSA) Dan Garant